

## Office Desk

#### **OVERVIEW**

Designed with thoughtful details including flared legs, height-adjustable feet, and a brushed cable port, the Office Desk sets the foundation for you to do your best work. Its impact-resistant, double laminated top resists spills and dings while its steel frame supports up to 650 lbs with exceptional stability.

The Office Desk can be easily customized for a perfect fit

anywhere you work—making it a durable and elegant


#### MATERIALS

Laminated MDF top: repels dings and spills in style, with a beveled edge and built-in cable grommet.

Articulated steel legs: 3mm steel tubing in a powder coated or polished aluminum finish.

Tapered feet: tapered and adjustable, our desk feet ensure stability on any surface.

### **TOP COLORS**



professional oasis for years to come.

#### **BASE COLORS**



#### **RETURN POLICY**

Like-new Branch products in their original

#### $- 48'' \text{ or } 60'' \longrightarrow 24'' \text{ or } 30'' \longrightarrow$

packaging can be returned for a refund within 30 days of purchase.

#### WARRANTY

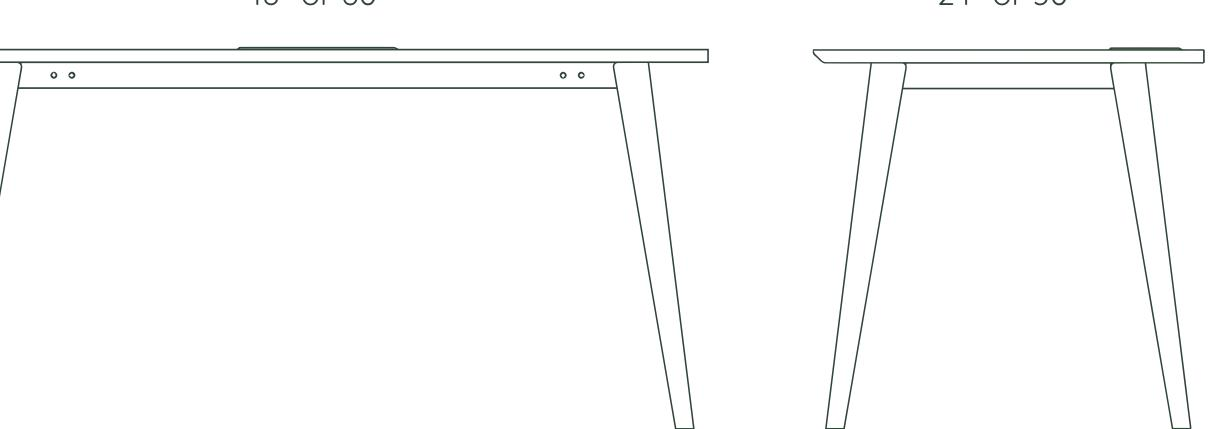
10-year warranty. View our full policy at branchfurniture.com/pages/returns-and-warranty.

#### **CLEANING AND CARE**

**Top:** use a soft cloth soaked in warm, soapy water and follow with a streak-free glass cleaner.

Frame: wipe off dust with a soft cloth, and use a mild soap with water to remove stains and debris.

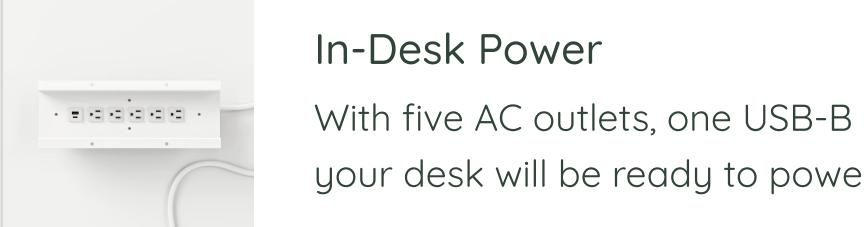
30"



### SPECIFICATIONS

Assembled weight: 68-74 lbs **48×24**: 48″₩ × 24″D × 30″H Max capacity: 650 lbs **60x30**: 60″₩ × 30″D × 30″H

#### **OPTIONAL ADD ONS**



With five AC outlets, one USB-B port, and one USB-C port,

your desk will be ready to power your workday.

# Branch